

SUMMARY OF 2016-2017 ILLINOIS DEER SEASONS

Forest Wildlife Program, Illinois Department of Natural Resources

General Information

Season Dates:

Archery Season: Oct. 1, 2016-Jan. 15, 2017; closed during firearm deer season in counties open to firearm deer hunting

Youth Season: Oct. 8-10, 2016 (hunting also allowed during 1st firearm season, Nov. 18-20, 2016) Firearm Season: Nov. 18-20, 2016 and Dec. 1-4, 2016

Muzzleloader Season: Dec. 9-11, 2016 (hunting also allowed during 2nd firearm season, Dec. 1-4, 2016) Late-Winter Antlerless Season/CWD Season: Dec. 29, 2016 - Jan. 1, 2017 and Jan. 13-15, 2017

Total Days of Deer Hunting: 107

Bag Limit: One deer per legal permit, with no set limit for total number of deer allowed. No more than 2 antlered deer during the year, except additional antlered deer may be taken during the special CWD season only.

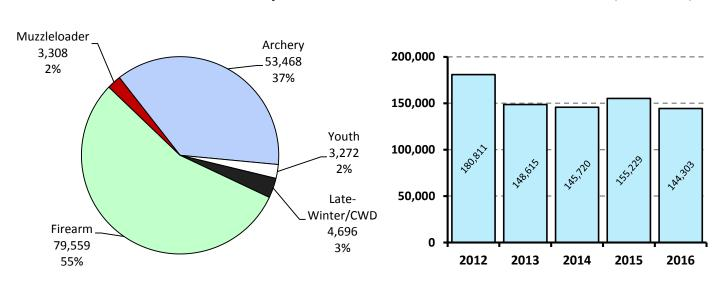
Significant Changes: Four counties previously open to Late Winter Season hunting were closed to that season, while one county was added. Archery equipment was legalized for use during the 7-day firearm season for hunters with a valid firearm deer permit hunting only on private land.

Harvest Reporting: Successful deer hunters were required to register their harvest by 10 p.m. on the same calendar day as the deer was taken by using an automated harvest reporting system (telephone or internet). The only exception to automated harvest reporting occurred in select northern Illinois counties during the firearm deer season, where mandatory check stations were staffed by IDNR biologists to collect tissue samples for CWD surveillance.

Total Harvest (all seasons): 144,303

Record Harvest: 201,209 (2005)

Harvest Sex Ratio (all seasons): 55.5% male: 45.5% female; (45.4% antlered: 54.6% antlerless)



2016-2017 Illinois deer harvest by season

Recent deer harvest trends (all seasons)

Permitting

IDNR's Permit Office issued 564,880 deer permits for all seasons, including both lottery-issued permits and over-the-counter permits. This represents a decrease (-2.14%) from the 577,244 permits issued for 2015. Decreases occurred in all seasons except the Youth season (+7.3%).

Archery	Number of Resident Permits	Number of Nonresident Permits	Total Permits	Percent Nonresident
Landowner POH Permit, Either-Sex ¹	31,626	984	32,610	3.02%
Landowner POH Permit, Antlerless-only ¹	31,626	984	32,610	3.02%
Single Either-Sex Permit	318	0	318	0.00%
Single Antlerless-Only Permit	3,964	2,945	6,909	42.63%
Combination OTC Permit (1 ES + 1 AO)	116,912	16,069	132,981	12.08%
TOTAL	184,446	20,982	205,428	10.21%
Firearm				
Landowner POH Permit, Either-Sex ¹	37,436	1,241	38,677	3.21%
Landowner POH Permit, Antlerless-only ¹	37,425	902	38,327	2.35%
Landowner Countywide Hunting Permit	0	0	0	0.00%
Full-season Either-Sex Permit	147,531	8,384	155,915	5.38%
Full-season Antlerless-only Permit	73,005	7,019	80,024	8.77%
First-season Either-Sex Permit	717	2	719	0.28%
First-season Antlerless-only Permit	347	0	347	0.00%
Second-season Either-Sex Permit	958	0	958	0.00%
Second-season Antlerless-only Permit	63	0	63	0.00%
TOTAL	297,482	17,548	315,030	5.57%
Muzzleloader				
Either-Sex Permit	21,933	1,330	23,263	5.72%
Antlerless-only Permit	6,479	797	7,276	10.95%
TOTAL	28,412	2,127	30,539	6.96%
Other Seasons				
Late Winter Antlerless-only Permit	1,414	0	1,414	0.00%
CWD Antlerless-only Permit ²	989	0	989	0.00%
Youth Either-Sex Permit ²	11,480	0	11,480	0.00%
Total: All Seasons/Permit Types	524,223	40,657	564,880	7.20%

¹ POH = "property only hunting"; a landowner permit that is valid only on the property owned/leased by that landowner

² Permits for these seasons are issued without respect to residency status (i.e., the same permit is issued to both residents & nonresidents)

2016 Archery Deer Season Results

Length: 107 days (100 days in counties open to firearm deer hunting)

Number of Counties Open: 102

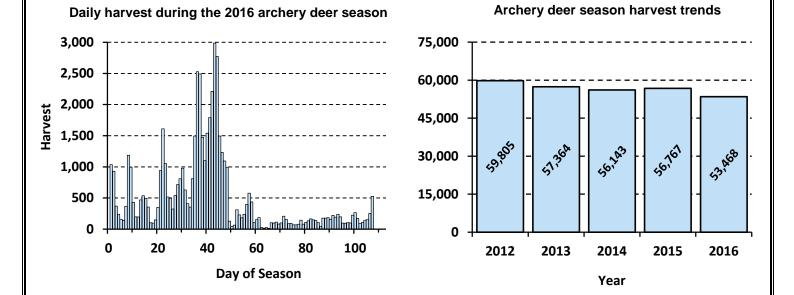
Special Regulations: Resident combination permits (one either-sex and one antlerless-only tag) available over-the-counter (OTC) in unlimited quantities. Nonresident combination permits were limited to a quota of 25,000 and issued via lottery with any remaining permits available OTC. Single resident either-sex permits (limit 1 per hunter) were available by application to Permit Office prior to September 1. Single antlerless-only permits were available to both resident and nonresident hunters OTC without limit, with a 2-tiered fee structure for non-residents dependent upon whether an either-sex archery permit was held.

Harvest: 53,468

Season Record: 66,093 (2005)

Harvest Sex Ratio: 55.3% male: 44.7% female (47.3% antlered: 52.7% antlerless)

Top 5 Counties: Pike (2,062), Fulton (1,492), Jefferson (1,231), Adams (1,202), Randolph (1,005)



Trends in the number of archery dee	er season	permits	issued st	atewide	
Permit Type	2012	2013	2014	2015	2016
Landowner Property-Only Hunting Permit, Either-Sex	34,222	33,603	33,337	32,660	32,610
Landowner Property-Only Hunting Permit, Antlerless-Only	34,222	33,603	33,337	32,660	32,610
Single Either-Sex Permit	327	340	530	447	318
Single Antlerless-Only Permit	11,581	11,190	10,652	6,067	6,909
Combination Over-the-Counter Permit (double permit)	139,358	137,457	134,059	136,721	132,981
TOTAL	219,710	216,193	211,915	208,555	205,428

2016 Firearm Deer Season Results

Length: 7 days (split; one 3-day [Fri-Sun] + one 4-day [Thu-Sun] segment)

Number of Counties Open: 99 (closed in Cook, DuPage, Lake)

Special Regulations: County-specific (or special hunt area-specific) permits issued via lotteries; unallocated permits subsequently available OTC through end of season. Mandatory check stations in effect for 14 northern Illinois counties for chronic wasting disease (CWD) surveillance; other counties used automated harvest reporting. For the first time, archery equipment was legal for use during firearm deer season with a firearm permit on private land.

Weather Conditions: Opening day was unseasonably warm and windy, with thunderstorms in some areas. Temperatures cooled for the remainder of first season, with winds becoming progressively more calm. Second season conditions were generally favorable, with seasonal temperatures and light winds, except on the last day when precipitation fell throughout the day (rain in the south transitioning to heavy snow in the north).

Corn Harvest: Virtually complete (97%), except for a few locations in northern Illinois

Deer Harvest: 79,559

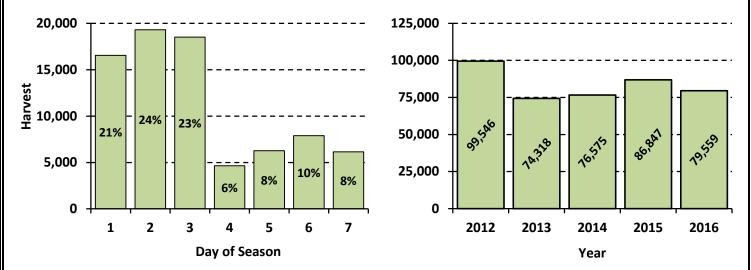
Season Record: 123,792 (2005)

Harvest Sex Ratio: 58.0% male: 42.0% female (47.2% antlered: 52.8% antlerless)

Top 5 Counties: Adams (2,362), Randolph (2,290), Jackson (2,247), Pike (2,131), Fulton (2,013)



Firearm deer season harvest trends



Trends in the number of firearm dee	r season	permits i	ssued sta	atewide	
Permit Type	2012	2013	2014	2015	2016
Landowner Property-Only Hunting Permit, Either-Sex	42,978	41,288	40,466	39,183	38,677
Landowner Property-Only Hunting Permit, Antlerless-Only	42,619	40,948	40,102	38,823	38,327
Full-season Either-Sex Permit	163,512	162,953	157,915	155,263	155,915
Full-season Antlerless-Only Permit	107,726	103,145	92,483	87,746	80,024
First-season Either-Sex Permit	727	739	698	718	719
First-season Antlerless-Only Permit	472	423	397	371	347
Second-season Either-Sex Permit	1,102	1,100	1,025	995	958
Second-season Antlerless-Only Permit	129	139	88	56	63
TOTAL	359,265	350,735	333,174	323,155	315,030

2016 Youth Deer Season Results

Length: 3 days

Number of Counties Open: 99 (closed in Cook, DuPage, and Lake)

Special Regulations: Participation limited to youths under the age of 18 (changed from 16 this year), and hunters must be accompanied by a responsible supervising adult. One county-specific either-sex permit (available OTC) or one special hunt area permit (issued via lottery) allowed per hunter. Beginning this year, unfilled youth permits were also valid during 1st segment of firearm deer season.

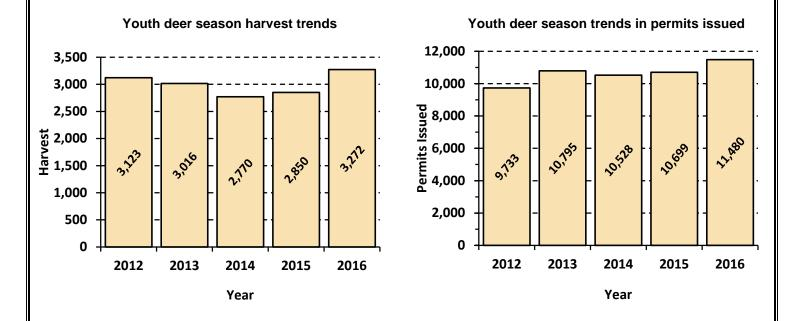
Harvest: 3,272 (new record)

Previous Record: 3,123 (2012)

Harvest Sex Ratio: 49.8% male: 50.2% female (41.5% antlered: 58.5% antlerless)

Hunter Success Rate: 28.5%

Top 5 Counties: Pike (131), Randolph (130), Jackson (98), Jefferson (93), Adams (89)



2016 Muzzleloader Deer Season Results

Length: 3 days

Number of Counties Open: 99 (closed in Cook, DuPage, Lake)

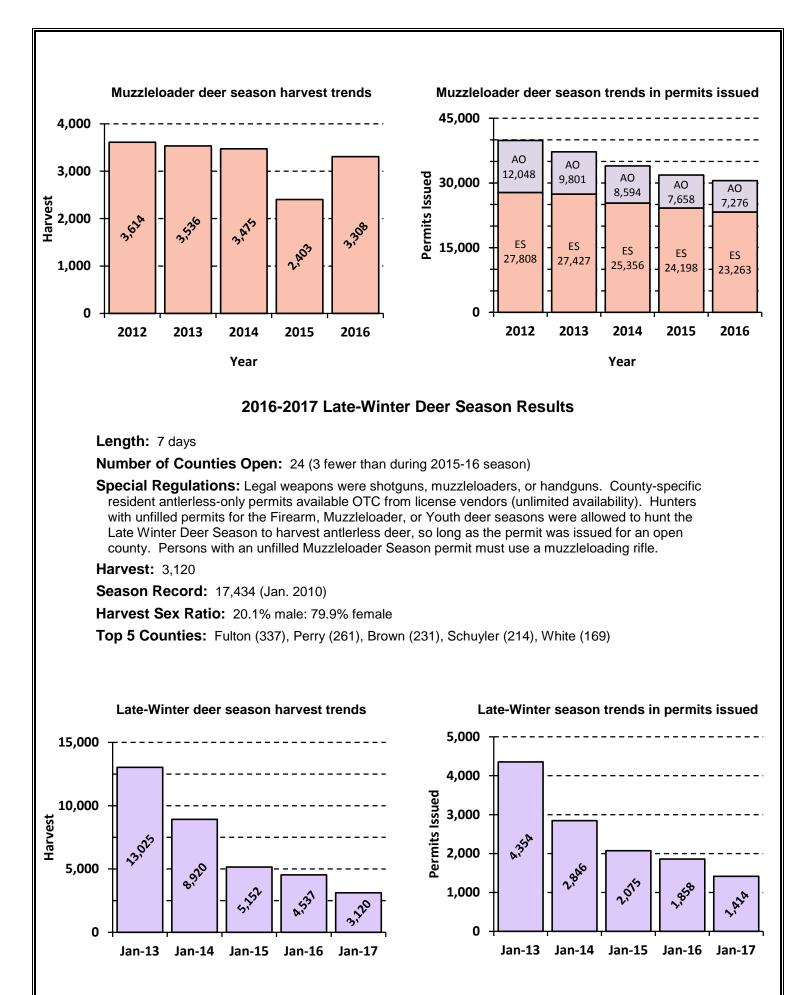
Special Regulations: County-specific (or special hunt area-specific) permits issued via lotteries; unallocated permits subsequently available OTC through end of season. Hunters with muzzleloader permits were also allowed to hunt with a muzzleloader during the 2nd Firearm Deer Season (4 days). Recipients of landowner permits (for their own property only) valid during the Firearm Deer Season could use those unfilled permits during the Muzzleloader Deer Season so long as they used a muzzleloading rifle.

Harvest: 3,308

Season Record: 5,973 (2006)

Harvest Sex Ratio: 43.5% male: 56.5% female (31.9% antlered: 68.1% antlerless)

Top 5 Counties: Pike (160), Adams (105), Fulton (92), Randolph (88), Jefferson (84)



2016-2017 Special CWD Deer Season Results

Length: 7 days (concurrent with Late-Winter Season)

Number of Counties Open: 14 (Boone, DeKalb, Grundy, JoDaviess, Kane, Kankakee, Kendall, LaSalle, Livingston, McHenry, Ogle, Stephenson, Will, and Winnebago)

Special Regulations: Legal weapons were shotguns, muzzleloaders, or handguns. County-specific antlerless-only permits available OTC without limit to residents and nonresidents. Unfilled firearm, muzzleloader, and youth permits valid for open counties may be used during this season as long as the hunter uses only the weapon(s) allowed by that permit, and only harvests the sex of deer allowed by that permit. The limit of 2 antlered deer was waived during this season.

Harvest: 1,576

Season Record: 1,825 (Jan. 2016)

Harvest Sex Ratio: 38.5% male: 61.5% female (18.5% antlered: 81.5% antlerless)

Harvest Age/Sex Summary (All Seasons)

At mandatory check stations, age and sex of harvested deer were recorded by IDNR wildlife biologists. For all other deer reported via the automated harvest reporting system, deer were placed into age classes based on morphological data reported by the hunter. Age classes were female adult (\geq 1.5 years), female fawn, male adult (\geq 2.5 years), male yearling (1.5 years), and male fawn.

2016 Illinois deer harvest composition by season by sex/age class ¹														
Archery	Youth	Firearm	Muzzleloader	Late-Winter	CWD	All Seasons								
37.7%	42.9%	34.4%	47.6%	65.6%	51.8%	37.0%								
6.9%	7.2%	7.6%	8.9%	14.3%	9.6%	7.6%								
29.5%	16.5%	28.6%	21.9%	0.8%	10.9%	27.7%								
17.8%	25.0%	18.7%	10.0%	0.7%	10.5%	17.8%								
8.0%	8.4%	10.8%	11.6%	18.6%	17.1%	9.9%								
53,468	3,272	79,559	3,308	3,120	1,576	144,303								
	37.7% 6.9% 29.5% 17.8% 8.0% 53,468	37.7% 42.9% 6.9% 7.2% 29.5% 16.5% 17.8% 25.0% 8.0% 8.4% 53,468 3,272	37.7% 42.9% 34.4% 6.9% 7.2% 7.6% 29.5% 16.5% 28.6% 17.8% 25.0% 18.7% 8.0% 8.4% 10.8% 53,468	37.7% 42.9% 34.4% 47.6% 6.9% 7.2% 7.6% 8.9% 29.5% 16.5% 28.6% 21.9% 17.8% 25.0% 18.7% 10.0% 8.0% 8.4% 10.8% 11.6% 53,468 3,272 79,559 3,308	37.7% 42.9% 34.4% 47.6% 65.6% 6.9% 7.2% 7.6% 8.9% 14.3% 29.5% 16.5% 28.6% 21.9% 0.8% 17.8% 25.0% 18.7% 10.0% 0.7% 8.0% 8.4% 10.8% 11.6% 18.6%	37.7% 42.9% 34.4% 47.6% 65.6% 51.8% 6.9% 7.2% 7.6% 8.9% 14.3% 9.6% 29.5% 16.5% 28.6% 21.9% 0.8% 10.9% 17.8% 25.0% 18.7% 10.0% 0.7% 10.5% 8.0% 8.4% 10.8% 11.6% 18.6% 17.1% 53,468 3,272 79,559 3,308 3,120 1,576								

¹ Only harvested deer for which there was complete age/sex information were used in calculating percentages.

Age sti	ructure of antlered bucks	in the 2016 Illinois deer h	arvest ¹						
	Archery Season	All Gun Seasons	All Harvest						
Male yearling (1.5 years)	37.6%	40.0%	39.1%						
Male adult (≥2.5 years) 62.4% 60.0% 60.9%									
¹ Only harvested deer for which	there was complete age/sex inform	nation were used in calculating pe	rcentages.						

	Proportior	of antlere	ed deer ha	rvest by nu	umber of a	ntler point	s									
				Number	of Points											
	Spike	Spike 3-4 5-6 7-8 9-10 11-12 13-14 >14														
Archery Season	6.5%	6.3%	9.8%	34.6%	29.1%	9.7%	2.4%	1.2%								
All Gun Seasons	8.6%	9.9%	13.6%	36.4%	23.0%	6.4%	1.6%	0.7%								
All Seasons	7.8%	8.5%	12.1%	35.7%	25.4%	7.6%	1.9%	0.9%								

		Youth		Μι	ızzleloa	der	Late	-Winter/	/CWD		Firearm			Archery		Α	II Seasor	s
County	м	F	Total	M	F	Total	M	F	Total	м	F	Total	м	F	Total	M	F	Total
Adams	56	33	89	39	66	105	0	0	0	1293	1069	2362	682	520	1202	2070	1688	3758
Alexander	7	5	12	12	16	28	0	0	0	265	159	424	93	71	164	377	251	628
Bond	13	15	28	3	11	14	0	0	0	305	274	579	169	159	328	490	459	949
Boone	0	1	1	2	0	2	17	21	38	74	47	121	71	46	117	164	115	279
Brown	37	22	59	18	39	57	36	195	231	529	438	967	499	323	822	1119	1017	2136
Bureau	12	17	29	28	37	65	0	0	0	565	436	1001	363	271	634	968	761	1729
Calhoun	35	19	54	26	20	46	0	0	0	430	363	793	370	264	634	861	666	1527
Carroll	11	15	26	7	19	26	25	78	103	441	309	750	302	239	541	786	660	1446
Cass	9	12	21	12	15	27	0	0	0	366	318	684	287	243	530	674	588	1262
Champaign	7	9	16	5	10	15	0	0	0	163	64	227	159	137	296	334	220	554
Christian	22	20	42	12	14	26	0	0	0	346	262	608	224	202	426	604	498	1102
Clark	24	19	43	27	25	52	28	129	157	591	407	998	430	325	755	1100	905	2005
Clay	17	20	37	13	18	31	20	59	79	632	459	1091	268	251	519	950	807	1757
Clinton	4	11	15	3	4	7	0	0	0	395	232	627	177	137	314	579	384	963
Coles	7	10	17	10	9	19	0	0	0	333	217	550	280	247	527	630	483	1113
Cook	0	0	0	0	0	0	0	0	0	0	0	0	73	35	108	73	35	108
Crawford	14	16	30	11	16	27	24	72	96	537	412	949	429	348	777	1015	864	1879
Cumberland	16	16	32	8	16	24	0	0	0	401	307	708	181	182	363	606	521	1127
DeKalb	3	3	6	1	1	2	17	12	29	91	48	139	113	64	177	225	128	353
DeWitt	12	5	17	5	10	15	0	0	0	196	160	356	174	254	428	387	429	816
Douglas	5	1	6	3	4	7	0	0	0	87	51	138	79	54	133	174	110	284
DuPage	0	0	0	0	0	0	0	0	0	0	0	0	18	17	35	18	17	35
Edgar	16	11	27	5	14	19	12	75	87	340	226	566	218	152	370	591	478	1069
Edwards	11	7	18	8	9	17	0	0	0	241	171	412	111	98	209	371	285	656
Effingham	20	19	39	8	18	26	0	0	0	465	342	807	242	180	422	735	559	1294
Fayette	23	40	63	20	23	43	0	0	0	843	658	1501	369	285	654	1255	1006	2261
Ford	2	3	5	2	2	4	0	0	0	79	45	124	22	21	43	105	71	176
Franklin	32	20	52	24	36	60	0	0	0	748	549	1297	449	517	966	1253	1122	2375
Fulton	40	46	86	49	43	92	80	257	337	1119	894	2013	899	593	1492	2187	1833	4020
Gallatin	8	11	19	11	11	22	0	0	0	281	189	470	150	104	254	450	315	765
Greene	20	31	51	22	19	41	0	0	0	559	496	1055	345	305	650	946	851	1797
Grundy	3	3	6	8	5	13	30	42	72	177	119	296	159	135	294	377	304	681
Hamilton	19	18	37	22	17	39	23	122	145	673	494	1167	293	337	630	1030	988	2018
Hancock	26	24	50	40	36	76	0	0	0	899	740	1639	445	276	721	1410	1076	2486
Hardin	8	8	16	14	30	44	0	0	0	524	366	890	221	178	399	767	582	1349
Henderson	5	6	11	13	12	25	22	50	72	314	208	522	177	77	254	531	353	884

		Youth	1	М	ızzleloa	der	Late	-Winter/	/CWD	Firearm				Archery	,	All Seasons			
County	м	F	Total	м	F	Total	M	F	Total	м	F	Total	М	F	Total	м	F	Total	
Henry	10	7	17	9	11	20	0	0	0	357	235	592	236	195	431	612	448	1060	
Iroquois	6	5	11	12	20	32	0	0	0	321	197	518	193	159	352	532	381	913	
Jackson	51	47	98	21	47	68	0	0	0	1351	896	2247	509	488	997	1932	1478	3410	
Jasper	17	31	48	8	21	29	0	0	0	543	430	973	261	222	483	829	704	1533	
Jefferson	50	43	93	33	51	84	0	0	0	1074	804	1878	628	603	1231	1785	1501	3286	
Jersey	16	18	34	8	8	16	0	0	0	363	311	674	258	203	461	645	540	1185	
JoDaviess	42	33	75	34	50	84	169	331	500	1058	801	1859	581	394	975	1884	1609	3493	
Johnson	19	20	39	19	27	46	0	0	0	966	674	1640	288	343	631	1292	1064	2356	
Kane	0	0	0	1	0	1	2	5	7	17	12	29	159	104	263	179	121	300	
Kankakee	7	3	10	8	6	14	21	34	55	111	75	186	154	127	281	301	245	546	
Kendall	3	3	6	2	3	5	5	20	25	67	31	98	94	69	163	171	126	297	
Knox	15	22	37	13	39	52	42	122	164	675	525	1200	491	365	856	1236	1073	2309	
Lake	0	0	0	0	0	0	0	0	0	1	3	4	177	96	273	178	99	277	
LaSalle	8	17	25	19	15	34	60	89	149	428	317	745	376	311	687	891	749	1640	
Lawrence	5	6	11	17	20	37	0	0	0	346	238	584	251	225	476	619	489	1108	
Lee	8	12	20	15	18	33	17	54	71	314	196	510	221	189	410	575	469	1044	
Livingston	7	7	14	4	12	16	12	24	36	237	163	400	106	85	191	366	291	657	
Logan	15	10	25	11	8	19	0	0	0	217	140	357	144	103	247	387	261	648	
Macon	8	9	17	11	14	25	0	0	0	162	89	251	204	207	411	385	319	704	
Macoupin	25	43	68	22	27	49	0	0	0	801	603	1404	494	359	853	1342	1032	2374	
Madison	15	11	26	12	21	33	17	29	46	361	260	621	366	364	730	771	685	1456	
Marion	30	37	67	23	28	51	24	114	138	880	572	1452	463	405	868	1420	1156	2576	
Marshall	13	14	27	10	16	26	0	0	0	296	257	553	201	133	334	520	420	940	
Mason	9	10	19	12	3	15	0	0	0	268	171	439	188	124	312	477	308	785	
Massac	5	7	12	8	15	23	0	0	0	341	246	587	161	177	338	515	445	960	
McDonough	13	15	28	20	17	37	28	71	99	504	345	849	299	204	503	864	652	1516	
McHenry	4	3	7	8	2	10	42	57	99	182	84	266	326	200	526	562	346	908	
McLean	15	5	20	9	16	25	10	59	69	303	213	516	253	207	460	590	500	1090	
Menard	3	9	12	13	19	32	0	0	0	206	162	368	209	110	319	431	300	731	
Mercer	16	17	33	17	15	32	30	115	145	476	390	866	249	166	415	788	703	1491	
Monroe	12	19	31	13	9	22	16	83	99	555	368	923	195	150	345	791	629	1420	
Montgomery	21	27	48	7	12	19	0	0	0	440	335	775	333	242	575	801	616	1417	
Morgan	12	17	29	10	12	22	0	0	0	424	350	774	295	216	511	741	595	1336	
Moultrie	10	13	23	3	6	9	0	0	0	129	72	201	126	127	253	268	218	486	
Ogle	18	11	29	22	19	41	107	133	240	458	335	793	397	294	691	1002	792	1794	
Peoria	15	24	39	10	27	37	0	0	0	559	412	971	449	355	804	1033	818	185	

			2016	ILLING	ois coi	JNTY D	EER H	ARVES	T BY SE	EX FOR	EACH SI	EASON (s	tate site	s includ	ed in co	unty tota	ls)	
		Youth		М	Izzleloa	der	Late	-Winter/	CWD		Firearm	-		Archery		A	All Season	S
County	м	F	Total	М	F	Total	м	F	Total	м	F	Total	м	F	Total	м	F	Total
Perry	21	27	48	19	21	40	38	223	261	689	521	1210	411	394	805	1178	1186	2364
Piatt	3	4	7	3	3	6	0	0	0	80	31	111	69	60	129	155	98	253
Pike	76	55	131	87	73	160	0	0	0	1202	929	2131	1187	875	2062	2552	1932	4484
Pope	18	16	34	17	31	48	0	0	0	907	525	1432	400	427	827	1342	999	2341
Pulaski	6	14	20	13	5	18	0	0	0	257	157	414	93	125	218	369	301	670
Putnam	8	6	14	7	12	19	9	39	48	168	167	335	128	108	236	320	332	652
Randolph	56	74	130	30	58	88	0	0	0	1351	939	2290	535	470	1005	1972	1541	3513
Richland	13	19	32	12	17	29	0	0	0	386	339	725	210	175	385	621	550	1171
Rock Island	16	11	27	16	23	39	21	79	100	457	327	784	349	304	653	859	744	1603
Saline	20	21	41	13	24	37	0	0	0	560	344	904	232	225	457	825	614	1439
Sangamon	17	11	28	13	27	40	0	0	0	347	242	589	370	306	676	747	586	1333
Schuyler	47	34	81	25	25	50	36	178	214	758	535	1293	522	326	848	1388	1098	2486
Scott	7	9	16	5	7	12	0	0	0	207	178	385	124	77	201	343	271	614
Shelby	17	18	35	15	21	36	24	69	93	687	400	1087	361	287	648	1104	795	1899
Stark	2	2	4	2	7	9	0	0	0	108	86	194	64	46	110	176	141	317
St. Clair	17	15	32	6	7	13	0	0	0	407	255	662	285	245	530	715	522	1237
Stephenson	11	3	14	8	9	17	57	103	160	488	355	843	290	184	474	854	654	1508
Tazewell	12	13	25	4	10	14	0	0	0	303	216	519	274	204	478	593	443	1036
Union	28	34	62	24	39	63	0	0	0	929	644	1573	344	405	749	1325	1122	2447
Vermilion	16	9	25	24	22	46	25	72	97	363	219	582	424	321	745	852	643	1495
Wabash	5	16	21	10	9	19	0	0	0	125	84	209	120	86	206	260	195	455
Warren	6	6	12	10	19	29	0	0	0	304	258	562	169	78	247	489	361	850
Washington	26	15	41	12	24	36	0	0	0	567	382	949	254	209	463	859	630	1489
Wayne	32	35	67	20	26	46	0	0	0	898	678	1576	460	376	836	1410	1115	2525
White	25	17	42	22	15	37	20	149	169	505	326	831	296	212	508	868	719	1587
Whiteside	12	7	19	16	15	31	0	0	0	284	292	576	273	208	481	585	522	1107
Will	1	4	5	12	19	31	24	36	60	146	87	233	414	315	729	597	461	1058
Williamson	27	32	59	19	26	45	0	0	0	992	692	1684	487	498	985	1525	1248	2773
Winnebago	7	3	10	7	6	13	44	62	106	240	106	346	302	157	459	600	334	934
Woodford	13	19	32	12	11	23	0	0	0	338	258	596	263	211	474	626	499	1125
Totals	1632	1640	3272	1438	1870	3308	1234	3462	4696	46146	33413	79559	29586	23882	53468	80036	64267	144303
Percent	49.9	50.1		43.5	56.5		26.3	73.7		58.0	42.0		55.3	44.7		55.5	44.5	